

People's General Hospital (Pvt.) Ltd.

(Hi Tech Division) CIN: U85110MP1999PTC013543

6, Malviya Nagar Bhopal-3 (M.P.) (0755) 2764407,4221092




Date 21104 2022

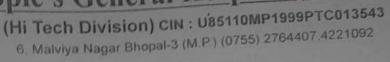
LAST ONE YEAR OPD AND IPD DATA

(MARCH -2021 TO JULY -2022)

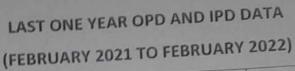
MONTH	OPD PATIENTS	IPD PATIENTS	Hospital Bed Occupancy
MARCH -2021	822	85	36%
APRIL-2021	689	171	85%
MAY -2021	692	65	53.9%
JUNE- 2021	703	34	16.6%
JULY 2021	703	34	16.6%
JULY 2021	686	35	15.3%
AUGUST 2021	681	52	21.3%
SEPTEMBER 2021	637	68	25%
OCTOBER 2021	680	77	28.6%
NOVEMBER 2021	630	48	19.3.
DECEMBER 2021	634	42	17.6%
JANUARY 2022	612	140	15.7%
FEBRUARY 2022	563	62	28%
MARCH 2022	621	103	33%
APRIL 2022	606	76	29.6%
MAY 2022	830	123	37.5%
JUNE 2022	795	80	30.6%







Date 28 102 1201



(FEBRO		IPD PATIENTS
MONTH	OPD PATIENTS	
	874	52
EBRUARY 2021	988	85
VIARCH 2021	100000	171
APRIL 2021	766	65
MAY 2021	727	34
JUNE 2021	754	86
JULY 2021	872	
	846	52
AUGUST 2021	824	68
SEPTEMBER 2021	840	77
OCTOBER 2021		48
NOVEMBER 2021	733	42
DECEMBER 2021	804	57
JANUARY 2022	752	
FEBRUARY 2022	726	64

(MAY, JUNE, JULY, AUG, SEP, OCT, AND NOV. DEC. JAN. FEB. E- OPD INCLUDES)

PEOPLE'S GENERAL HOSPITAL PVT (NABH'Accritiated) 6, MALVIYA NAGAR BHOPAL (M.P.)

OPD OF PEOPLES DENTAL ACADEMY – JUNE 2021 – MAY 2022

S.NO	MONTH	NEW PATIENT	OLD PATIENT	TOTAL PATIENT
1	Jun-21	3528	1605	5133
2	Jul-21	6251	2200	8451
3	Aug-21	6316	2165	8481
4	Sep-21	7705	2639	10344
5	Oct-21	6163	2392	8555
6	Nov-21	6501	2236	8737
7	Dec-21	7496	2607	10103
8	Jan-22	5597	2538	8135
9	Feb-22	6428	2556	8984
10	Mar-22	6877	2233	9110
11	Apr-22	6120	2345	8465
12	May-22	6411	2700	9111
	TOTAL	75393	28216	103609

OPD OF PEOPLES DENTAL ACADEMY – JUNE 2021 – MAY 2022

S.NO	MONTH	NEW PATIENT	OLD PATIENT	TOTAL PATIENT	WORKING DAYS	AVG.PT.PER MONTH
1	Jun-21	3528	1605	5133	24	213
2	Jul-21	6251	2200	8451	23.5	359
3	Aug-21	6316	2165	8481	21.5	394
4	Sep-21	7705	2639	10344	24	431
5	Oct-21	6163	2392	8555	21	407
6	Nov-21	6501	2236	8737	22	397
7	Dec-21	7496	2607	10103	23.5	430
8	Jan-22	5597	2538	8135	22	370
9	Feb-22	6428	2556	8984	22	408
10	Mar-22	6877	2233	9110	22	414
11	Apr-22	6120	2345	8465	20	423
12	May-22	6411	2700	9111	22	414
		75393	28216	103609	267.5	387

PEOPLE'S COLLEGE OF DENTAL SCIENCES & RESEARCH CENTRE, BHOPAL - 462037 STATISTICS OF PATIENTS (NEW & OLD)

2021

DEPARTMENTS	C	PD	ORAL MED	ICINE & F	RADIOLOGY		CC	NS. DE	NT.	PEF	RIODO	NTIA	ORA	L SUR	GERY	PE	DODON	AITIA	ORT	1000	NETIA	2200	THEFT	ONTICS					
	New	Old	New	Old	Total	Radio	New	Old	Total	New	Old	Total	New	Old	Total	New	Old	Total	Million Malada		Property of				electrologic	HEALT			
JANUARY	1325	1904	1317	4	1321	735	412	516	928	288	297	585	383	334			326	Management of the last of the	-	472		The state of the s		Total	* Committee of the Comm	OPD"	Total	New	Total
FEBRUARY	1522	2296	1522	40	1562	877	611	1197	1808		455	734	475	412		199	379			700	539	293	560	853	-	193	193	35	35
MARCH	1705	1002	1704	0	1704	944	647	1321	1968		491									793		SECURIOR STATE	665	958	218	247	465	32	32
APRIL	441	1002	441	7	448	216		396	396		491	844	498	477	975	217	397	614	105	798	903	366	793	1159	69	543	612	45	45
MAY	56	0	56	45	101	31		330				. 0			0			0			0			0			0		
JUNE	1344	2472	1344	7	1351	618	564	4074	.0			0			0			0			0			0			0		
JULY	5179	7359		156				1971	2535		269	527	394	255	649	188	349	537	82	563	645	306	460	766	42	219	261	0	0
AUGUST					5335		1158	1609	2767	723	721	1444	965	622	1587	443	666	1109	483	602	1085	728	1091	1819	23	937	960	29	29
	4062	5595		133	4195		1143	1118	2261	698	603	1301	900	728	1628	306	454	760	475	558	1033	460	982	1442	106	727	833	Attended	Selection of the last of the l
SEPTEMBE		7046	4623	113	4736	961	1290	1510	2800	834	784	1618	956	860	1816	444	649	1093	550	664	1214	439	1161	1600	CONTRACTOR OF THE PARTY OF THE	881	1578	Military III	
OCTOBER	3792	6295	3792	112	3904	769	1042	1371	2413	709	603	1312	825	702	1527	375	572	947	447	559	1006		1084		Mileston .		1091		Million and a
NOVEMBER	3865	6058	3864	120	3984	885	1170	1192	2362	744	578	1322		738	1583	383	551	934	445	605	1050	-	SECRETARION NAMED IN	Service Control		San Marian	Militaria		
DECEMBER	4057	6689	4055	157	4212	957	1127	1646	2773	-	655	1457		814	1672	388		1051	502					1399		656	854		31
TOTAL - 10/12	31971	47718	20248	894	21142	8730						11144								646	1148				489	Name of Street	1263		25
								.0041	20011	3000	3430	11144	7099	5942	13041	3145	5006	8751	3287	5261	9548	3781	9097	12878	868	5866	6734	277	277

PEOPLE'S COLLEGE OF DENTAL SCIENCES & RESEARCH CENTRE, BHOPAL - 462037

STATISTICS OF PATIENTS (NEW & OLD)

2022

DEPARTMENTS	0	PD	ORAL MED	ORAL MEDICINE & RADIOLOGY				CONS. DENT.			PERIODONTIA			ORAL SURGERY		PEC	ODON	ITIA	ORT	HODO	NTIA	PROS	STHOD	ONTICS	LIBLIC	HEALT	TH DEN	RAI	PATH
	New	Old	New	Old	Total	Radio	New	Old	Total	New	Old	Total	New	Old	Total	New	Old	Total	New		Total				7			No. of Lot	
JANUARY	3968	6353	3968	88	4056	927	1214	1420	2634	788	586	1374	802	748	1550	399		-					1168		-	836	-	Name and Address of the Owner, where	District Co.
FEBRUARY	5040	6325	5039	4	5043	1138	1262	1441	2703	947	560	1507	930	783	1713	506		1055		570		640	-			976	NAME OF TAXABLE PARTY.		
MARCH	4520	6048	4516	114	4630	1196	1450	1331	2781	998	532	1530	944	802	1746	430		1004			1118			1544			787	38	Management of the last
APRIL	3633	5453	3463	0	3463	1043	1419	1422	2841	921	557	1478	821	706	1527	385	597	982			1125					572		PRODUCTION OF	
MAY	3672	5125	3671	115	3786	1227	1341	2816	4157	858	556	1414	841	698	1539	404		1020		610				1471	128				
JUNE	4023	5715	4021	99	4120	1284	1405	2919	4324	902	632	1534	941	714	1655	455	Name and Address of the Owner, where	1092		655				1590		593		42	
JULY					0				0			0			0		001	0	331	000	1200	500	1004	1590	130	691	821	51	51
AUGUST					0				0			0			0			0			0			0			0		
SEPTEMBER	R				0				0			0			0			0			0			0			0		
OCTOBER					0				0			0			0			0			0			0			0		
NOVEMBER					0				0			0			0			0			0			0			0		
DECEMBER					0				0			0			0			0			0			0			0		
OTAL - 10/12	4856	35019	24678	420	25098	6815	8091	11349	19440	5414	3423	8837	5279	4451	9730	2579	3584	6163	3107	3580	6687	3001	6330	9331	283	4433	4716	229	229

Total OPD of last six months
Total average patients per day

156943 1090 Question (4.2.2) Describe the adequacy of both outpatients and inpatients in the teaching hospital during the last five years vis—a—vis the number of students trained and programme offered (based on HIMS / EMR) within 500 words.

Answer:- People's Hospital is associated hospital of People's College of Medical Sciences & Research Centre which caters to the local needs by practicing cost effective evidence based management of clinical cases. The hospital is committed to provide modern diagnostic and treatment facilities at subsidized rates. This hospital is ISO 9001:2015 certified for providing excellence in clinical teaching, Health care and promoting Health care research.

The hospital has 1350 operational beds spread in five blocks with well-equipped Casualty, ICUs, Operation Theaters and Central Pathology laboratories. Automation is introduced in Pathology, Biochemistry and Microbiological laboratories. Medical Records are maintained as per ICD 10 classification which forms a huge resource for all research activities in the institute. This hospital is designed and functions as per regulatory body norms.

Academic activities include predominantly clinical interactive teaching for both undergraduates and postgraduate students along with regular faculty updates. Academic infrastructure constitutes clinical demonstration room in both OPD and IPD areas, departmental libraries and research laboratories so that each department functions as an independent academic unit. All faculties are trained in medical education technology and provide hands on training for postgraduate students. Clinical skill labs for students are operational and are over &above the regulatory body norms.

Comparative statement of clinical academic requirement as per regulatory body (National Medical Council) norms along with our existing clinical material as per medical records is placed for your reference.

Outpatients Inpatients

D			
Regu	latory	body	norms

People's Hospital Statistics in Year 2017 640851	25817
People's Hospital Statistics in Year 2018 649552	26242
People's Hospital Statistics in Year 2019 653171	26471
People's Hospital Statistics in Year 2020 443681	14506
reopie's mospital statistics in Year 2020 443681	14596
People's Hospital Statistics in Year 2021 525786	26124
1 copie 3 Hospital Statistics III Teal 2021 323/80	26134

The reference document for regulatory body norms is of NMC – Minimum standard Requirement for Medical College (200 Admissions annually). This shows clinical requirement is for above the need for both undergraduate and postgraduate activities undertaken by the institute.

Active Participation in all National Health Programs, empanelment for Central and State Government employees including Ayushman schemes show commitment and involvement of the institute towards social cause.

Hospital has in house bio medical waste management system and was appreciated for cleanliness by authorities. (Swachh Sarvekshan league 2020 awarded third prize)

Hospital authorized for COVID patient treatment for the year of 2020 -2021 during the period hospital successfully treated approx 2300 patients as per government guidelines.

Certificate Courses were designed as per need for Central Jail Convicts are unique & distinctive. This consists of two courses. (A— Dressers Course. B- IV therapy). This was First inducted as a part of prisoner's welfare activity in the Country by People's Hospital.

First aid training program under Red Cross Society was acknowledged and valued by Hon. Governor of the state for outstanding performance of People's hospital in the state (Year 2013) is continued on regular basis as per requirement.

es. Medical Recoffs are n'amained as per ICD 10 elessefication vinten fermir a base

The hospital has 1350 operational hads agreed in five blocks with well-equipmed Caralty, ICUs. Operation

College (200 Admissions annually). This shows elinical requirement is for above the need for both

and more than the control of the boundary of the product of the last of the la

Medical Superintendent people's Hospital, Bhopal

People's Hospital Statistics in Year 2020 443641

Hospital has in house bio medical vegu

(Swachb Sarvelothan Jouque 2020 awarded third orige)